

IEPE Outdoor Microphone

Nor1218 for semi-permanent installations

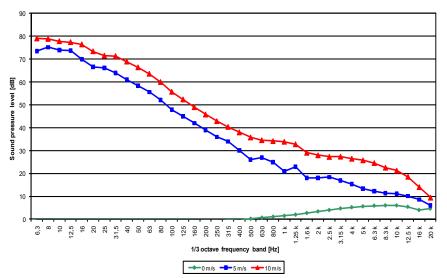




The Outdoor Microphone Nor1218 is a high quality measurement microphone for all-weather conditions, designed for semi-permanent application requiring low power. The Nor1218 uses the standard preamplifier and microphone from the Nor131/Nor139, making it a very cost effective solution.

The Nor1218 is designed for use with the Nor131 and Nor139 Sound Analyser. The instrument allows a direct connection via Nor4531 microphone cable supplied in various lengths. There is no need for extra adapter box or power supplies. The Nor131/Nor139 has selectable frequency correction for both community and airport applications.

The Nor1218 uses the microphone and preamplifier supplied with the sound level meter. Nor131 is supplied with the Nor1207 IEPE preamplifier and the pre-polarised microphone Nor1228, while the Nor139 is supplied with the same preamplifier, but normally with the pre-polarised microphone Nor1227.



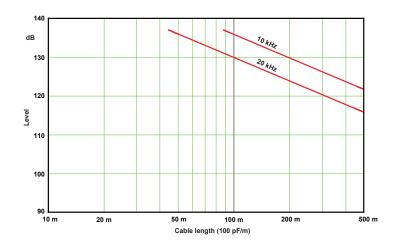
Wind induced noise

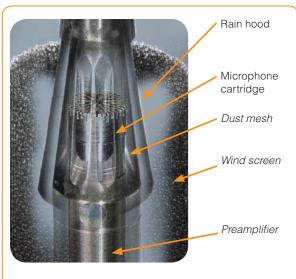
Compared to a standard measurement microphone, the Outdoor Microphone Nor1218 improves the measurement accuracy by reducing the wind noise and by improving the directional response for sound from different directions. The diagram shows the typical noise floor for different wind speeds. The noise is typically more than 20 dB less than an unprotected microphone.

A 200mm wind shield Nor4576 may be added to further reduce the wind induced noise, as required by some applications and standards. Frequency correction for the combination of the original windshield with the 200mm added is supported by the Nor131/139

The correction for this combination of windshields is supported for horizontal direction only.

The figure below shows the maximum level as function of cable length and frequency. 20 kHz corresponds to the bandwidth of the microphone system with the microphones Nor1227 and Nor1228.





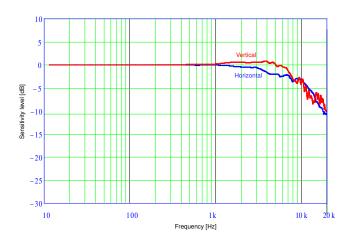
The microphone cartridge is protected by dust mesh, rain hood, windscreen and desiccator to obtain Ingress Protection Category IP55 according to IEC 60529.





Frequency response

The Nor1218 satisfies IEC 61672 Class 1 requirements and related national standards when used with Nor131 or Nor139. These instruments applies a frequency correction to the measured noise signal when the Nor1218 and the vertical or horizontal noise incidence criteria is selected in the instruments transducer selection menu.



Calibration

The Outdoor Microphone may be calibrated with a normal sound calibrator suitable for ½" working standard microphones (WS2) without the need for extra accessories. Access to the microphone cartridge is easily gained by dismounting the upper part of the microphone.

The base is made of an electrical insulating material. The microphone body will be fully insulated from the mounting mast thereby reducing pick-up of electrical hum and noise.

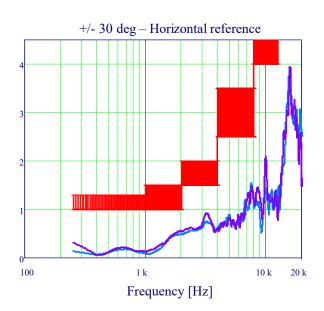
By removing the upper part, the outdoor microphone may be calibrated as an ordinary ½" microphone.

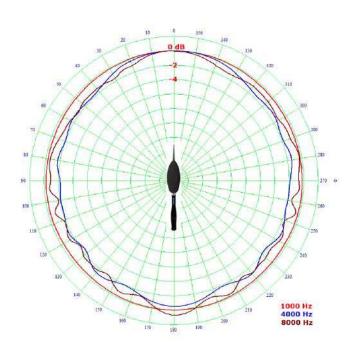


Directional response

The figure below to the right shows the directional response for three frequencies in a vertical plane. A similar diagram in the horizontal plane is very close to circular.

The figure below to the left shows the maximum deviations from an ideal circular response within ± 30 degree from a horizontal reference axis as a function of frequency (blue curves) and the tolerance limits as specified in IEC 61672, class 1 (red).

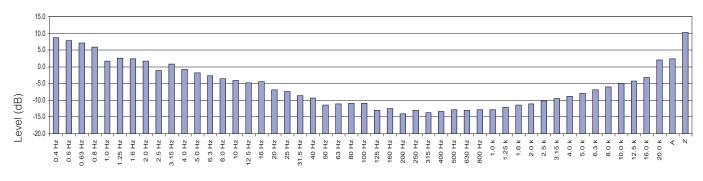








SysCheck verification



Frequency (Hz) / Network

Typical self-noise of the microphone system when the microphone is substituted by a capacitor with similar capacitance as the microphone. Note that the acoustical self-noise for a real microphone will be higher due to thermal noise in the microphone cartridge.

Specifications

Acoustic performance: IEC 60651, IEC 61672 class 1 and ANSI S1.4 type 1 (frequency correction applied) with a suitable instrument (Nor131/Nor139).

Max sound pressure level: >140 dB peak dependent on supply voltage.

Microphone cartridge: Nor1227 or Nor1228

(1/2" 50 mV/Pa)

Polarization voltage: 0 volt

Inherent noise: < 18 dB A-weighted

Reference direction: Vertical or horizontal dependent on the applied frequency correction

Ingress Protection Category: IP55 according to

IEC 60529.

Supply voltage: IEPE

Current consumption: 18mA (Nor1216) 1,5mA (Nor1217)

Connector: TNC

Temperature range: -40°C to +85°C **Height:** 375 mm / 14.8"(1" pipe mounting) 450 mm / 17,7" with tripod adaptor

Diameter: Approx 80 mm / 3.1" (with windshield) **Weight:** Approx 300 g (with preamp microphone)

Mounting thread: Standard 1" pipe threads according to ISO 228. When using the tripod adapter: 3/8" UNC.

www.norsonic.com

Accessories and spare parts

Windshield upper part: Nor4529

Assembled upper part with windscreen: Nor4560

Microphone: Nor1227 or Nor1228

Microphone preamplifier: Nor1207

Sound calibrator: Nor1251 or Nor1253

Microphone cable: Nor4531 Standard lengths 5, 10, 15, 30

and 50 meters - other lengths on request.

Extra wind protection: 200 mm windshield Nor4576.

Ordering information

Nor1218 – Outdoor microphone excluding preamplifier and microphone.



info@norsonic.com

Distributor:



Outdoor Microphones

Nor1216 for permanent installations Nor1217 for semi-permanent installations

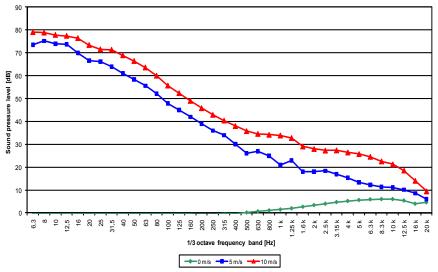






The Outdoor Microphones Nor1216 and Nor1217 are high quality measurement microphones for all-weather conditions sharing the same acoustical and weather protection design. The Nor1216 is mainly designed for permanent outdoor applications due to the build in heater, whereas the Nor1217 is designed for semi-permanent application requiring low power. The Nor1217 uses the standard preamplifier and microphone from the Nor140, making it a very cost effective solution. The Nor1216 has a special preamplifier with a build in electrical heater resistor which further enhances the weather proof protection, and prevents the system from condensation problems in cold weather with high humidity. The Nor1216/1217 is designed for use with the Nor140 Sound

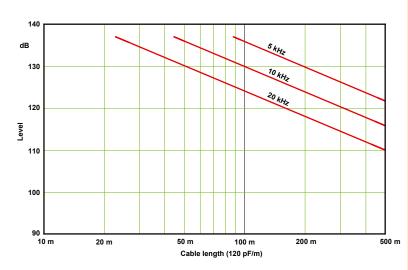
Analyser. The instrument allows a direct connection via Nor1408A, a standard Lemo 7 pin microphone cable supplied in various lengths. There is no need for extra adapter box or power supplies. The Nor140 has selectable frequency correction for both community and airport applications. The instrument also supports the SysCheck verification and power for the heater resistor in the Nor1216

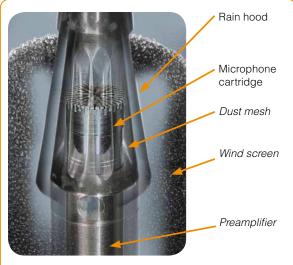


Wind induced noise

Compared to a standard measurement microphone, the Outdoor Microphone Nor1216/Nor1217 improves the measurement accuracy by reducing the wind noise and by improving the directional response for sound from different directions. The diagram shows the typical noise floor for different wind speeds. The noise is typically more than 20 dB less than an unprotected microphone.

The figure below shows the maximum level as function of cable length and frequency. 20 kHz corresponds to the bandwidth of the microphone system with the normal microphones Nor1225 and Nor1227.





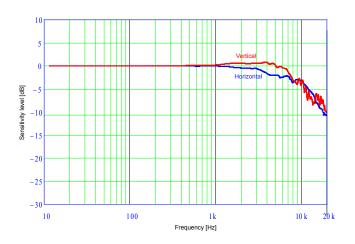
The microphone cartridge is protected by dust mesh, rain hood, windscreen and desiccator to obtain Ingress Protection Category IP55 according to IEC 60529.





Frequency response

Both Nor1216 and Nor1217 satisfy Class 1 specification requirements according to IEC61672-1 and related national standards when used with Nor140 and the correction network automatically selected when this microphones are selected. The diagram below shows the typical frequency response of the microphone along the vertical and the horizontal reference direction before correction is applied.



Calibration

The Outdoor Microphone may be calibrated with a normal sound calibrator suitable for ½" working standard microphones (WS2) without the need for extra accessories. Access to the microphone cartridge is easily gained by dismounting the upper part of the microphone.

The base is made of an electrical insulating material. The microphone body will be fully insulated from the mounting mast thereby reducing pick-up of electrical hum and noise.

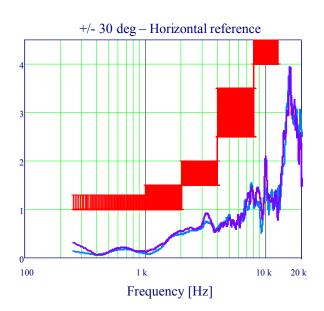
By removing the upper part, the outdoor microphone may be calibrated as an ordinary ½" microphone.

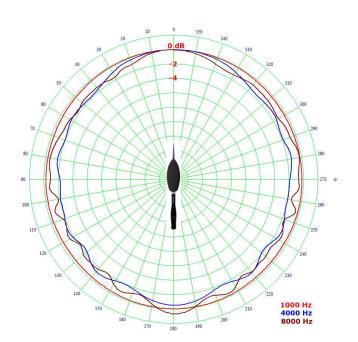


Directional response

The figure below to the right shows the directional response for three frequencies in a vertical plane. A similar diagram in the horizontal plane is very close to circular.

The figure below to the left shows the maximum deviations from an ideal circular response within ± 30 degree from a horizontal reference axis as a function of frequency (blue curves) and the tolerance limits as specified in IEC 61672, class 1 (red).





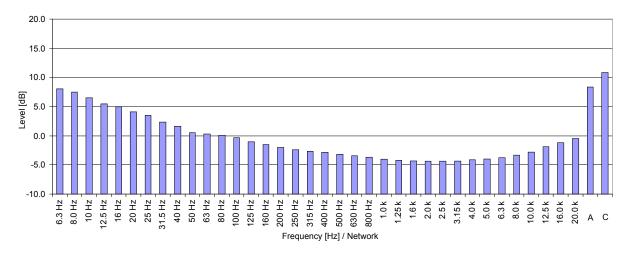




SysCheck verification

For verification of proper operation, the microphone is equipped with a system check facility (SysCheck), where an electrical signal applied on one of the terminals are returned after passing through the complete signal

chain, thus verifying proper operation of the microphone cartridge, preamplifier and microphone cable. It is a robust and simple method for verifying a microphone system.



Typical self noise of the microphone system when the microphone is substituted by a capacitor with similar capacitance as the microphone. Note that the acoustical self-noise for a real microphone will be higher due to thermal noise in the microphone cartridge.

Specifications

Acoustic performance: IEC 60651, IEC 61672 class 1 and ANSI S1.4 type 1 (frequency correction applied) with a suitable instrument (Nor140).

Max sound pressure level: >140 dB peak dependent on supply voltage.

Microphone cartridge: Nor1227 or Nor1225

(1/2" 50 mV/Pa)

Polarization voltage: 0 volt (Nor1227) 200V (Nor1225)

Inherent noise: < 18 dB A-weighted

Reference direction: Vertical or horizontal dependent on the applied frequency correction

Ingress Protection Category: IP55 according to

IEC 60529.

info@norsonic.com

Supply voltage: ± 14 volt to ± 16 volt (Nor1216); ± 14 volt to

±60 volt (Nor1217)

Current consumption: 18mA (Nor1216) 1,5mA (Nor1217)

Connector: 7 pin Lemo type 1B male **Temperature range**: -40°C to +85°C

Height: 390 mm / 15.4" (without tripod adapter) **Diameter:** Approx 80 mm / 3.1" (with windshield) **Weight:** Approx 300 g (with preamp microphone)

Mounting thread: Standard 1" pipe threads

according to ISO 228 (Nor1216 only). When using the tripod

www.norsonic.com

adapter: 3/8" UNC (Nor1216 and Nor1217)

Accessories and spare parts

Windshield upper part: Nor4529

Assembled upper part with windscreen: Nor4560

Microphone: Nor1227 or Nor1225

Microphone preamplifier Nor1216 / Nor1217:

Nor1209A / Nor1209

Sound calibrator: Nor1251 or Nor1253

Microphone cable: Nor1408A Standard lengths 5, 10, 15, 20,

30 and 50 meters - other lengths on request.

Ordering information

Nor1216 – Outdoor microphone excluding microphone cartridge with internal preamp1209A with heating.

Nor1216/1225 – same as above, but including ½" 200V polarised microphone Nor1225

Nor1216/1227 – same as **Nor1216**, but including $\frac{1}{2}$ " self polarised microphone Nor1227

Nor1217 – Outdoor microphone excluding preamplifier and microphone.



Distributor: